

Asset Management / Fund Factsheet / 31.08.2021

Variopartner SICAV - Tareno Global Water Solutions Fund R1, EUR

Marketing document for retail investors in: AT, CH, DE, ES, FR, GB, LI, LU

Investment Case

The investment theme water is based on long-term structural developments such as population growth, climate change, urb-anization and technological change. These inescapable global megatrends offer increased opportunities for companies positioned along the water value chain to achieve growth above world GDP.

Investment Objective

This Sub-Fund has sustainable investment as its objective which consists of investing in water-sector companies worldwide complying with Environmental, Social and Governance (ESG) criteria set by the Investment Manager and aims to achieve capital growth. The Sub-Fund is categorized under Article 9 SFDR.

Sustainability

The theme fund focuses on a holistic sustainability approach. Companies that do not meet the minimum criteria are directly excluded with the help of a sustainability filter. The ESG scores calculated in the specially developed valuation model are directly incorporated into the investment process. Regular exercise of voting rights and active engagement round off the strategy.

Portfolio management	Tareno AG, Basel
Fund domicile, legal structure	Luxembourg, UCITS
Currency of the fund / shareclass	EUR / EUR
Launch date fund / shareclass	10.09.2007 / 10.09.2007
Fund size	EUR 191.69 mio
Net asset value (NAV) / share	EUR 301.45
ISIN / WKN / VALOR	LU0319773478 / A0M06B / 3381228
Management fee	1.80%
Ongoing charges (incl. Mgmt. fee) as of	31.12.2020 2.30%
Maximum entry / switching / exit fee 1)	3.00% / 1.50% / 0.00%
Distribution policy	reinvesting

1) Refer to fund distributor for actual applicable fees, if any. No reference index is mentioned as the fund's objective is not linked to an index.

Portfolio Characteristics

Volatility, annualized ²⁾	15.41%
Sharpe ratio ²⁾	1.05

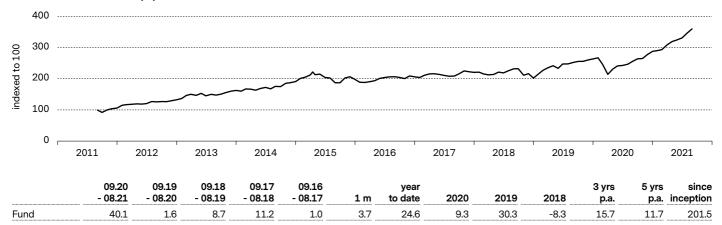
2) calculated over 3 years







Historical Performance (%)



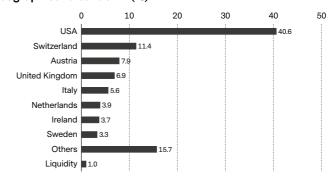
Past Performance is not a guide to current or future performance. Performance data do not take account of the entry / exit commissions and costs incurred, and reflect gross distributions reinvested. Performance of a fund can rise or fall, i.a. as a result of currency fluctuations.

The investment policy was changed as at 28.09.2018

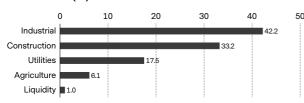
Major positions (%)

Verbund AG	4.7
Sika Ltd Registered	4.4
A.O.Smith Corp	4.2
Georg Fischer Ltd -Reg-	3.8
Pentair PLC	3.7
Spirax-Sarco Engineering PLC	3.4
Toro Co	3.2
Agilent Tech Inc Shs	3.1
Ferguson PLC	3.1
Uponor -A- Shs	2.8
Total	36.4

Geographical breakdown (%)



Sector breakdown (%)



Sustainability-KPIs



Risks

- Limited participation in the potential of single securities.
- Investments in foreign currencies are subject to currency fluctuations.
- Success of single security analysis and active management cannot be guaranteed.
- It cannot be guaranteed that the investor will recover the capital invested.
- Derivatives entail risks relating to liquidity, leverage and credit fluctuations, illiquidity and volatility.
- Price fluctuations of investments due to market, industry and issuer linked changes are possible.
- Investment universe may involve investments in countries where the local stock exchanges may not yet qualify as recognised stock exchanges.
- The sub-fund's investments may be subject to sustainability risks. The sustainability risks that the sub-fund may be subject to
 are likely to have an immaterial impact on the value of the sub-funds' investments in the medium to long term due to the
 mitigating nature of the sub-fund's ESG approach.
- The sub-funds' performance may be positively or negatively affected by its sustainability strategy.
- There is a risk of inaccurately assessing a security or issuer based on inaccurate or incomplete data from third party ESG research data providers.
- Information on how sustainable investment objectives are achieved and how sustainability risks are managed in this Sub-Fund may be obtained from Tareno-globalwatersolutionsfund.ch/en/sustainability-model/.

Glossary

Benchmark: An index that is used to measure the performance of an investment fund with the purpose of tracking the return of such index or of defining the asset allocation of a portfolio or of computing the performance fees. Beta: A measure of sensitivity - given as the average percentage change in the price of a fund when the market (benchmark) rises or falls by 1%. A value over (under) 1 means that on average the fund exhibits more (less) volatility than the benchmark. The figure is calculated on a 3-yearly basis. Duration (Modified Duration): Duration is an indication of how much a bond's price could be affected by a change in interest rates. Effective Duration: Is a measure of the potential impact on a bond or portfolio price of a 1% change in interest rates across all maturities. Hedging: Where a Class of Shares is described as hedged ("Hedged Share Class"), the intention is to hedge the Net Asset Value in the Reference Currency of the Sub/Fund into the Currency of the Hedged Share Class. Index: Is a characteristic portfolio considered representative of a particular market or a portion of it, and serves as a performance measurement for such a market. An index, or combination thereof, used as reference for performance comparison, is then called "reference index". Information ratio: The information ratio (IR) is a ratio of portfolio returns above the returns of a benchmark to the volatility of those returns. Jensen's Alpha: Yield indicator. If the average return on a security or portfolio is larger than its expected return, the alpha is positive. If the average return is smaller than expected, the alpha is negative. Management Fee: Is a fee which covers all costs relating to possible services rendered in connection with investment management and distribution. Please refer to the fund's prospectus for a complete description. NAV: The Net Asset Value (NAV) represents the value per share. It is calculated by dividing the total net asset value of the fund (the value of the fund's assets less its liabilities) by the number of shares outstanding. Ongoing charges: Expresses the sum of the costs of running a fund on an ongoing basis, like management fee and various legal and operating costs. It is calculated retroactively over a period of 12 months as a percentage of the fund assets. When insufficient data is available, Ongoing Charges may be estimated using data of funds with similar characteristics. Performance Fee: The payment made to an Investment Manager if certain performance levels are achieved (often over and above any levels set out in the investment objective) within a set time period. Please refer to the fund's prospectus for a complete description. Sharpe Ratio: The Sharpe ratio indicates the additional reward per unit of risk compared to a risk/ free investment. It reveals how much performance was achieved at what level of risk. Tracking error. Measure of the deviation of the return of a fund compared to the return of a benchmark over a fixed period of time. Expressed as a percentage. The more passively the investment fund is managed, the smaller the tracking error. Volatility: Volatility (or risk or standard deviation) is an indicator of the range of fluctuation of the annualized performance of a fund over a certain period. Weighted Average Coupon (WAC): The coupon is the annual interest rate paid by a bond issuer on the face value of the bond. Yield to Maturity: The rate of return anticipated on a bond if it is held until the maturity date. Yield to Worst: The lowest potential yield that can be received on a bond without the issuer actually defaulting. The yield to worst is calculated by making worst-case scenario assumptions on the issue by calculating the returns that would be received if provisions are used by the issuer.

Important information

This document is for information purposes only and does not constitute an offer, solicitation or recommendation to buy or sell shares of the fund/fund units or any investment instruments, to effect any transactions or to conclude any legal act of any kind whatsoever. Subscriptions of shares of the fund should in any event be made solely on the basis of the fund's current sales prospectus (the "Sales Prospectus"), the Key Investor Information Document ("KIID"), its articles of incorporation and the most recent annual and semi-annual report of the fund and after seeking the advice of an independent finance, legal, accounting and tax specialist. Furthermore and before entering into an agreement in respect of an investment referred to in this document, you should consult your own professional and/or investment advisers as to its suitability for you.

Past performance is not a reliable indicator of current or future performance. Performance data does not take into account any commissions and costs charged when shares of the fund are issued and redeemed, if applicable. The return of the fund may go down as well as up due to changes in rates of exchange between currencies. The value of the money invested in the fund can increase or decrease and there is no guarantee that all or part of your invested capital can be redeemed.

Interested parties may obtain the above-mentioned documents free of charge from the authorized distribution agencies and from the offices of the fund at 11-13 Boulevard de la Foire, L-1528 Luxembourg, the representative in Switzerland: Vontobel Fonds Services AG, Gotthardstrasse 43, 8022 Zurich, the paying agent in Switzerland: Bank Vontobel AG, Gotthardstrasse 43, 8022 Zurich, the paying agent in Germany: B. Metzler seel. Sohn & Co. KGaA, Untermainanlage 1, 60329 Frankfurt/Main, the paying agent in Liechtenstein: Liechtensteinische Landesbank AG, Städtle 44, FL-9490 Vaduz, the paying agent in Austria: Erste Bank der oesterreichischen Sparkassen AG, Am Belvedere 1, A-1100 Vienna. Refer for more information on the fund to the latest prospectus, annual and semi-annual reports as well as the key investor information documents ("KIID"). These documents may also be downloaded from the website at www.tareno-globalwatersolutionsfund.ch. The KIID is available in French and can be obtained from the financial and central administration agent in France: BNP Paribas Securities Services S.A., 3, Rue d'Antin, F-75002 Paris. The fund is authorized to the commercialization in France since 08/08/2014. Refer for more information on the funds to the Document d'Information Clé pour l'Investisseur (DICI). The funds authorized for distribution in the United Kingdom can be viewed in the FCA register under the Scheme Reference Number 620373. The KIID can be obtained in English from the facility agent in Great Britain: Carne Financial Services (UK) LLP, Suites 1.15 - 1.16, 1st Floor, 5 Old Bailey, London EC4M 7BA. In Spain, funds authorized for distribution are recorded in the register of foreign collective investment companies maintained by the Spanish CNMV (under number 1268). The KIID can be obtained in Spanish. This document is not the result of a financial analysis and therefore the "Directives on the Independence of Financial Research" of the Swiss Bankers Association are not applicable. Neither this document nor any copy of it m

The European SRI Transparency logo signifies that Tareno AG commits to provide accurate, adequate and timely information to enable stakeholders, in particular consumers, to understand the Socially Responsible Investment (SRI) policies and practices relating to the fund. Detailed information about the European SRI Transparency Guidelines can be found on www.eurosif.org, and information of the SRI policies and practices of the Tareno Global Water Solutions Fund can be found at: www.tareno-globalwatersolutionsfund.ch. The Transparency Guidelines are managed by Eurosif, an independent organisation. The European SRI Transparency Logo reflects the fund manager's commitment as detailed above and should not be taken as an endorsement of any particular company, organisation or individual.

Neither the sub-fund, nor the Management Company nor the Investment Manager make any representation or warranty, express or implied, with respect to the fairness, correctness, accuracy, reasonableness or completeness of an assessment of ESG research and the correct execution of the ESG strategy.

All data contained herein, including fund information, is obtained from or calculated by Vontobel. All data is as at the date of the document unless stated otherwise. Although Vontobel believes that the information provided in this document is based on reliable sources, it cannot assume responsibility for the quality, correctness, timeliness or completeness of the information contained in this document. Except as permitted under applicable copyright laws, none of this information may be reproduced, adapted, uploaded to a third party, linked to, framed, performed in public, distributed or transmitted in any form by any process without the specific written consent of Vontobel. To the maximum extent permitted by law, Vontobel will not be liable in any way for any loss or damage suffered by you through use or access to this information, or Vontobel's failure to provide this information. Our liability for negligence, breach of contract or contravention of any law as a result of our failure to provide this information or any part of it, or for any problems with this information, which cannot be lawfully excluded, is limited, at our option and to the maximum extent permitted by law, to resupplying this information or any part of it to you, or to paying for the resupply of this information or any part of it to you. Neither this document nor any copy of it may be distributed in any jurisdiction where its distribution may be restricted by law. Persons who receive this document should make themselves aware of and adhere to any such restrictions. In particular, this document must not be distributed or handed over to US persons and must not be distributed in the USA.